



Content

01 At a glance

Angela Titzrath, CEO

02 Financial performance 1-6 2022

Dr. Roland Lappin, CFO

03 Guidance 2022

Angela Titzrath, CEO

04 Questions & answers

Angela Titzrath, CEO
Dr. Roland Lappin, CFO

Disclaimer

The facts and information contained herein are as up to date as is reasonably possible and are subject to revision in the future. Neither the Company nor any of its parent or subsidiary undertakings nor any of such person's directors, officers, employees or advisors nor any other person makes any representation or warranty, express or implied as to, and no reliance should be placed on, the accuracy or completeness of the information contained in this presentation. Neither the Company, nor any of its parent or subsidiary undertakings nor any of their directors, employees and advisors nor any other person shall have any liability whatsoever for loss howsoever arising, directly or indirectly, from any use of this presentation. The same applies to information contained in other material made available at the presentation.

While all reasonable care has been taken to ensure that the facts stated herein are accurate and that the opinions contained herein are fair and reasonable, this document is selective in nature. Where any information and statistics are quoted from any external source, such information or statistics should not be interpreted as having been adopted or endorsed by the Company as being accurate.

This presentation contains forward-looking statements relating to the business, financial performance and results of the Company and/or the industry in which the Company operates. These statements generally are identified by words such as "believes", "expects", "predicts", "intends", "projects", "plans", "estimates", "aims", "foresees", "anticipates", "targets" and similar expressions. The forward-looking statements, including but not limited to assumptions, opinions and views of the Company for information from third party sources, contained in this presentation are based on current plans, estimates, assumptions and projections and involve uncertainties and risks. Various factors could cause actual future results, performance or events to differ materially from those described in these statements. The Company does not represent or guarantee that the assumptions underlying such forward-looking statements are free from errors and the Company does not accept any responsibility for the future accuracy of the opinions expressed in this presentation. No obligation is assumed to update any forward-looking statements.

By accepting this presentation you acknowledge that you will be solely responsible for your own assessment of the market and the market position of the Company and that you will conduct your own analysis and be solely responsible for forming your own view of the potential future performance of the Company's business.

This presentation is not a prospectus and does not constitute an offer or an invitation or solicitation to subscribe for, or purchase, any shares of the Company and neither this presentation nor anything contained herein shall form the basis of, or be relied on in connection with, any offer or commitment whatsoever.



EBIT development in line with full-year guidance

Disrupted supply chains continue to determine operations at terminals and in hinterland traffic



Market environment

- Persisting supply chain disruptions led to congestion at main European North Range ports
- War in Ukraine intensifies high pressure on terminals and hinterland transport systems
- Agreement on collective bargaining agreements for German ports still pending

Port Logistics subgroup

1 – 6 | 2022

Throughput

3,368 k TEU

- 0.0 %

Transport

851 k TEU

+ 2.2 %



Major events and achievements

- High storage utilisation restricted quayside handling capacity at container terminals in Hamburg;
 volume growth in Tallinn and Hamburg more than offsets CTO volumes
- Efficiency programme: automation of block storage and development of AGV area at CTB continued
- Odessa (Ukraine): hinterland transportation for essential goods running

Revenue

€ 761.9 m

+ 9.6 %

EBIT

€ 91.7 m

+ 9.4 %

EBIT margin

12.0 %

+/-0.0 pp

Profit after tax and minorities

€ 38.4 m

+ 10.1 %

ROCE

9.0 %

+ 0.3 pp

Operating cash flow

€ 114.1 m

- 19.9 %



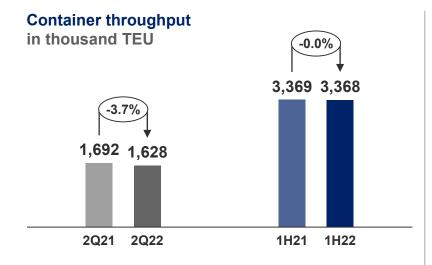
Results

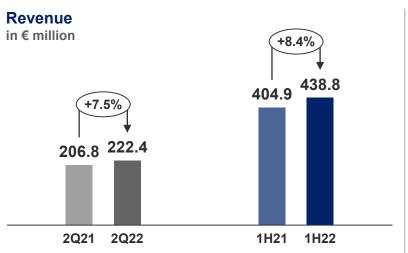
- Container throughput at prior-year level; container transport up 2.2 %
- EBIT benefited from increase in storage fees due to longer dwell times as well as further growth in rail share of total HHLA intermodal transport volumes
- ROCE above medium- and long-term target of 8.5 %

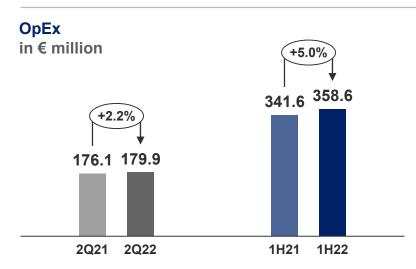
Volume development slower due to high yard utilisation limiting capacity

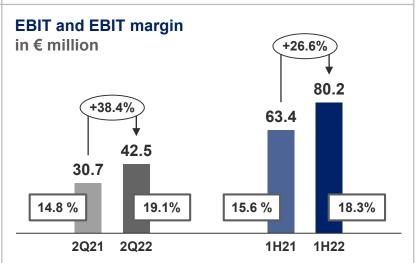


Revenue and EBIT grew strongly against the background of further increase in storage fees







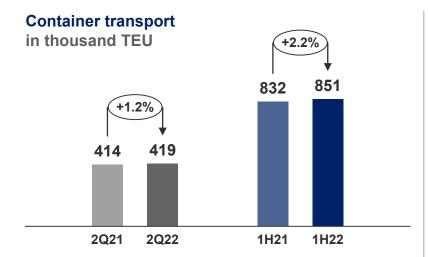


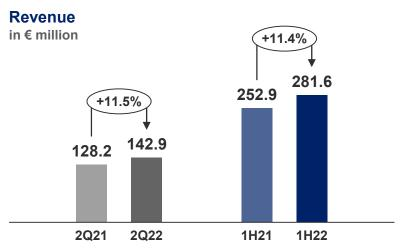
- Overall container throughput of all HHLA container terminals at prior-year level
 - Hamburg volumes up 3.1 %; mainly driven by an increase in the Far East shipping region (esp. China) and gain of additional feeder services
 - Internationals down by 31.9 % due to closure of CTO (Ukraine) partly offset by strong increase in throughput volume in Tallinn and Trieste
- Rise in average revenue per TEU reflects ongoing disruptions (i.e. port schedule reliability in the seaborne transport chain) which led to further increase in storage fees; additional revenue from ro-ro and general cargo handling at PLT Italy
- OpEx rise of 5.0 % mainly attributable to
 - higher personnel expenses despite interest rate-related reduction of restructuring provisions of approx. € 7 million
 - sharp increase in cost of materials
 - increase in service and consulting expenses for efficiency programme
 - full ramp-up of operations in Trieste
- EBIT up strongly due to higher average revenue and volume gains in Tallinn

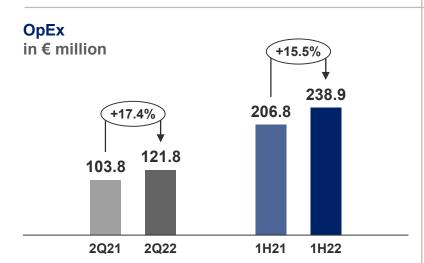
Increase in rail share of total traffic had a positive impact on revenue

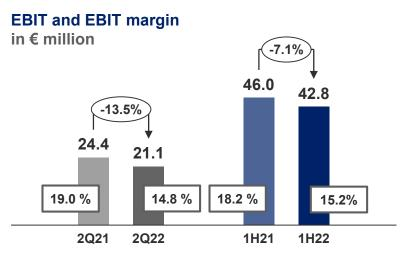


EBIT impacted by operational disturbances due to storm damage and disruption to transport chains









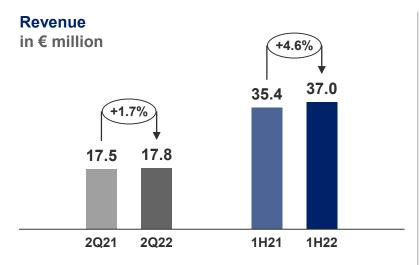
- Slight increase in transport volumes with a rail share of 83.3 % of total intermodal transport
 - Rail transport up 4.6 % to 709 k TEU mainly driven by traffic growth with the North German seaports, Poland and the DACH region while transports from the Adriatic seaports remained flat
 - Significant decline in road transport of 8.2 % to 142 k TEU
- Revenue increase of 11.4 % due to higher rail share as well as temporary surcharges to partially offset the spike in energy costs
- EBIT development harmed by
 - operational disturbances due to storm damage, continuing disruptions to supply chains and
 - sharp rise in energy costs, which could only be passed on to the market with a certain time lag

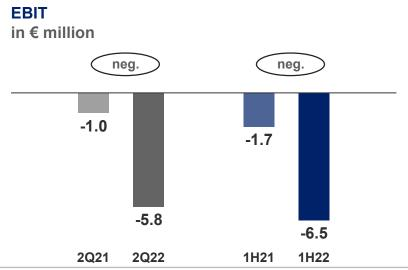


Revenue supported by consulting activities and vehicle logistics

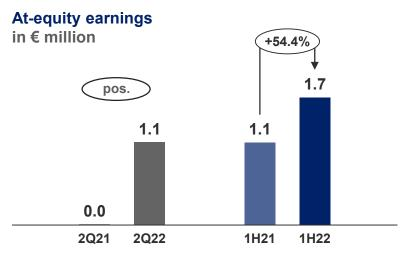
Profitability impacted by an impairment within the new activities







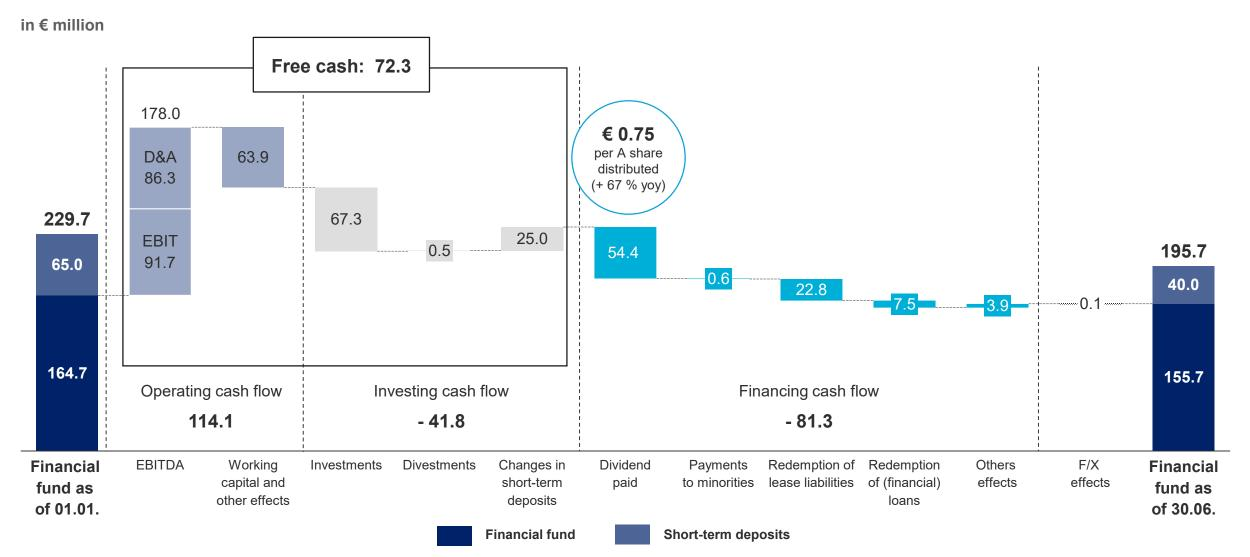




- Increased revenue from consolidated companies due mainly to strong development of consulting activities and vehicle logistics
- EBIT impacted by an impairment among the new activities amounting to approx.
 € 4 million, but underlying EBIT development almost on track
- At-equity earnings remained positive in H1, previous year affected by an impairment

Comfortable liquidity position to meet payment obligations

Cash flow development in line with business development





Guidance 2022: EBIT expectation confirmed

Container throughput and EBIT in the Intermodal segment gradually downgraded

Research estimates for 2022

GDP development			Throughput development		
World	+ 3.2 %	7	World	+ 2.3 %	7
China	+ 3.3 %	7	China	+ 2.6 %	7
Russia	- 6.0 %	\supset	Europe	+ 2.0 %	7
CEE	- 1.4 %	7	NW Europe	+ 1.3 %	7
World trade	+ 4.1 %	7	Scan. & Baltics	- 3.8 %	\downarrow

Sources: IMF, July 2022 // Drewry Maritime Research, June 2022

Constraints of guidance 2022

- Russia-Ukraine war and the global economic consequences, esp. the development of inflation and interest rates, an impending recession due to energy shortages and calls for deglobalisation, are difficult to predict. Procurement risks for energy and construction services, the interest rate-related impairment risks as well as currency risks, esp. with regard to the Ukrainian currency, are increasing.
- Anticipated volume and revenue trends are based on the currently foreseeable macroeconomic environment. Storage fees in the Container segment are expected to normalise gradually over the course of H2/2022.
- Due to the high uncertainty, it is not possible to issue a reliable forecast

Guidance for the Port Logistics subgroup 2022				
	2021	1-6 2022	Guidance for 2022	
Container throughput	6,943 k TEU	3,368 k TEU	at prior-year level (previously: moderate increase)	
Container transport	1,690 k TEU	851 k TEU	moderate increase	
Revenue	€ 1,435.8 m	€ 761.9 m	moderate increase	
EBIT	€ 212.6 m	€ 91.7 m	in the range of € 160 to 195 million (Container segment: strong decrease; Intermodal segment: on par with previous year)	
Capital expenditure	€ 207.4 m	€ 75.8 m	in the range of € 270 to 320 million*	
Liquidity	€ 229.7 m	€ 195.7 m	sufficient to meet payment obligations at all times	
Dividend per A class share	€ 0.75		commitment to pay out 50 to 70 % of net profit after minority interests	



Q&A

Recording will be available at

https://hhla.de/en/investors/publications/reports/conference-call



Financial calendar and contact

Financial calendar 2022

24 March 2022

Annual Report 2021
Analyst conference call

12 May 2022

Interim Statement Analyst conference call

16 June 2022

Virtual Annual General Meeting

10 August 2022

Half-year Financial Report Analyst conference call

14 November 2022

Interim Statement
Analyst conference call



Julia Hartmann // Head of IR

Phone: +49 40 3088 3397

E-mail: hartmann-j@hhla.de



Steffen Keim // Manager

Phone: +49 40 3088 3100

E-mail: keim@hhla.de



Half-year financial report 2022

Visit our latest reports at http://report.hhla.de







Ute Neumann // Manager

Phone: +49 40 3088 3613

E-mail: neumann-u@hhla.de