
HAMBURGER HAFEN UND LOGISTIK AG

Analyst Conference Call on the 2016 Financial Year Results

Hamburg, 30 March 2017





Disclaimer

The facts and information contained herein are as up to date as is reasonably possible and are subject to revision in the future. Neither the Company nor any of its parent or subsidiary undertakings nor any of such person's directors, officers, employees or advisors nor any other person makes any representation or warranty, express or implied as to, and no reliance should be placed on, the accuracy or completeness of the information contained in this presentation. Neither the Company, nor any of its parents or subsidiary undertakings nor any of their directors, employees and advisors nor any other person shall have any liability whatsoever for loss howsoever arising, directly or indirectly, from any use of this presentation. The same applies to information contained in other material made available at the presentation.

While all reasonable care has been taken to ensure that the facts stated herein are accurate and that the opinions contained herein are fair and reasonable, this document is selective in nature. Where any information and statistics are quoted from any external source, such information or statistics should not be interpreted as having been adopted or endorsed by the Company as being accurate.

This presentation contains forward-looking statements relating to the business, financial performance and results of the Company and/or the industry in which the Company operates. These statements generally are identified by words such as "believes", "expects", "predicts", "intends", "projects", "plans", "estimates", "aims", "foresees", "anticipates", "targets" and similar expressions. The forward-looking statements, including but not limited to assumptions, opinions and views of the Company for information from third party sources, contained in this presentation are based on current plans, estimates, assumptions and projections and involve uncertainties and risks. Various factors could cause actual future results, performance or events to differ materially from those described in these statements. The Company does not represent or guarantee that the assumptions underlying such forward-looking statements are free from errors and the Company does not accept any responsibility for the future accuracy of the opinions expressed in this presentation. No obligation is assumed to update any forward-looking statements.

By accepting this presentation you acknowledge that you will be solely responsible for your own assessment of the market and the market position of the Company and that you will conduct your own analysis and be solely responsible for forming your own view of the potential future performance of the Company's business.

This presentation is not a prospectus and does not constitute an offer or an invitation or solicitation to subscribe for, or purchase, any shares of the Company and neither this presentation nor anything contained herein shall form the basis of, or be relied on in connection with, any offer or commitment whatsoever.

Agenda

Business Development 2016	Angela Titzrath Chairwoman of the Executive Board
Financial Performance 2016	Dr. Roland Lappin Chief Financial Officer
Business Forecast 2017	Angela Titzrath Chairwoman of the Executive Board
Questions & Answers	Angela Titzrath Chairwoman of the Executive Board Dr. Roland Lappin
	Chief Financial Officer



New Executive Board Members, New Structure

First assessment January to March 2017

Constructive and successful transitions in the Executive Board

Concentration of all sales activities at CEO level

Business development process will be shaped by the whole executive staff

Intensive 1-on-1
meetings with the most
important customers
worldwide



Open communication with employees

Challenging Environment

Market conditions for HHLA

Global economic development

GDP with slowed momentum

Sector development


Weak growth in global container throughput

Shipping sector

Ongoing consolidation process

Infrastructure

Further delay in dredging the river Elbe



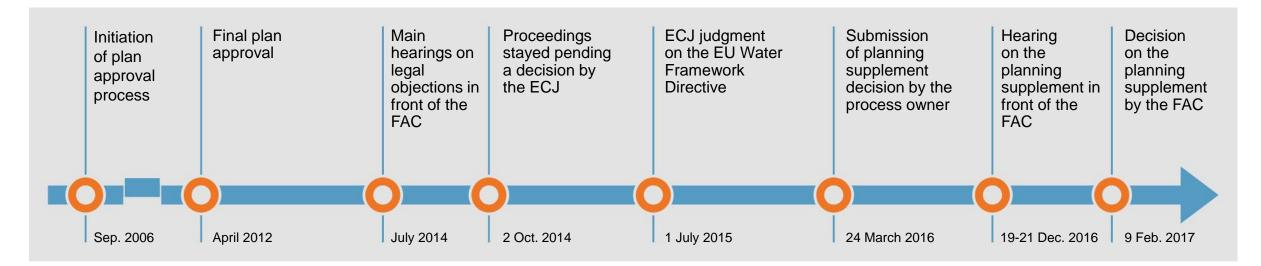
Nautical Accessibility Must be Ensured

Further delay in dredging the river Elbe

We are supporting the dialogue between the parties involved in the proceedings

We are demanding planning security for our customers and ourselves

HHLA is well prepared for ULCV's with a total carrying capacity of 20,000 TEU +



Added Value Far Beyond Hamburg's Borders

The strengths of HHLA

A market leader and driver of innovation at Germany's most important hub for world trade

Employer for more than 5,500 qualified employees

More than
€ 600 million
added value for
the economy

International footprint with a highly efficient transportation chain between the port and its hinterland

retention by quality, reliability and efficiency

Sustainable with a CO₂ reduction of 27.3 % since 2008

GDP with Slowed Momentum

Global economic development compared to the previous year

Global GDP

+ 3.1 %



World trade

+ 1.9 %

GDP China

+ 6.7 %

GDP Russia

- 0.6 %

GDP Ukraine

+ 1.5 %

Weak Growth in Global Container Throughput

Container throughput compared to the previous year

Global container throughput

+ 1.3 %



North-West Europe

+ 1.5 %

Scandinavia/Baltic region

+ 1.5 %

Eastern Mediterranean/
Black Sea
+ 1.9 %

New Alliances, Ultra Large Container Vessels (ULCV's)

Shipping lines affected by major changes

Insolvency of seventh largest shipping line Hanjin



Ongoing consolidation process with acquisitions and mergers





Newly aligned services with ULCV's as of 2Q17

Forward-Looking Enhancement for ULCV's

Investments in terminal expansion and process optimisation

HHLA Container Terminal Burchardkai (CTB)

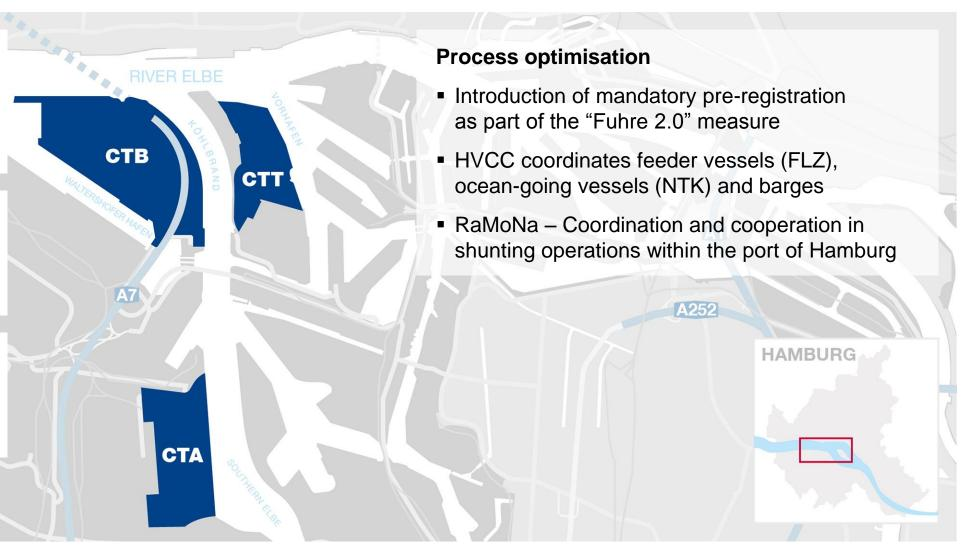
Acquisition of 3 container gantry cranes, roll-out of 4 automated storage blocks

HHLA Container Terminal Tollerort (CTT)

Acquisition of 2 container gantry cranes, additional 3 have been ordered

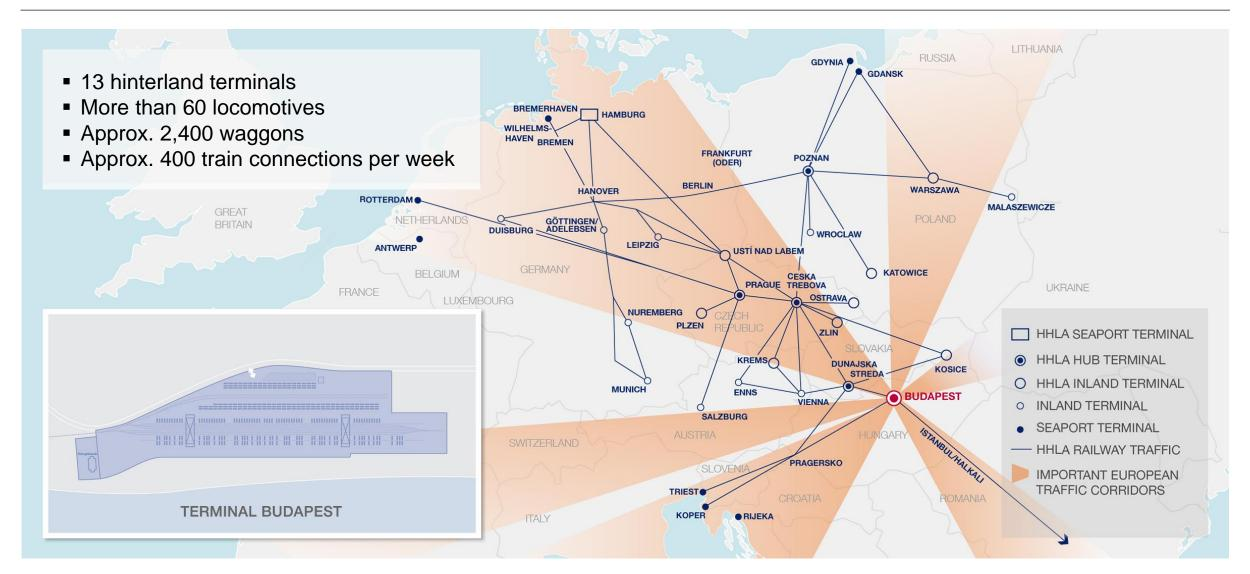
HHLA Container Terminal Altenwerder (CTA)

Extension of the on-dock railway station from 7 to 9 tracks



New Hub Terminal in Budapest

Investments in network expansion and own traction



Solid Development Despite Challenging Environment

Financial Highlights 2016 of Port Logistics subgroup

Container throughput

6,658 TTEU

+ 1.5 %

Container transport

1,408 TTEU

+ 6.8 %

Revenue

€ 1,146.0 million

+ 3.1 %

EBIT

€ 147.6 million

+ 4.7 %

Profit after tax and minorities

€ 63.7 million

+ 8.1 %

ROCE

12.8 %

+ 0.4 pp

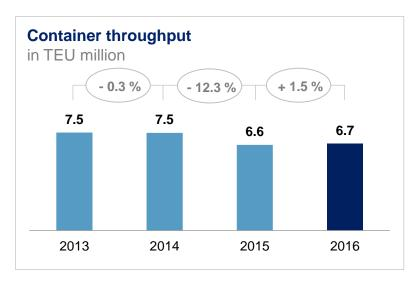
Agenda

Business Development 2016 Angela Titzrath Chairwoman of the Executive Board **Dr. Roland Lappin Financial Performance 2016 Chief Financial Officer Business Forecast 2017** Angela Titzrath Chairwoman of the Executive Board **Questions & Answers** Angela Titzrath Chairwoman of the Executive Board Dr. Roland Lappin Chief Financial Officer



Container Segment

EBIT up due to increased throughput volume and higher revenue per TEU



Throughput at Hamburg terminals up
by 1.1 % to 6.375 TTEU

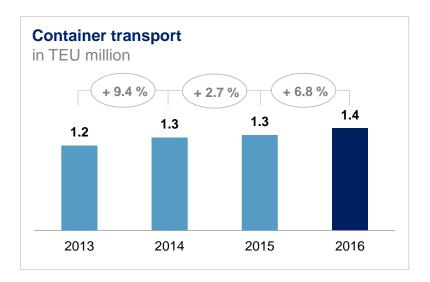
- Positive development at CTO (+ 10.6 % y-o-y)
- Recovery of feeder volumes continues(+ 6 % y-o-y), especially Russia (+ 15 % y-o-y)
- Revenue increase mainly due to higher storage fees
- Unit costs almost on previous year's level

Key	figures
-----	---------

in € million	2016	2015	Change
Revenue	694.6	675.2	+ 2.9 %
Revenue / TEU	104.3	102.9	+ 1.4 %
OpEx	576.8	564.6	+ 2.2 %
OpEx / TEU	86.6	86.0	+ 0.7 %
EBIT	117.8	110.6	+ 6.5 %
EBIT / TEU	17.7	16.9	+ 5.0 %
EBIT margin	17.0 %	16.4 %	+ 0.6 pp

Intermodal Segment

Dynamic growth in transport volume, revenue and EBIT continued



- Dynamic volume growth mainly driven by a rise in rail transportation of 8.0 % to 1,089 TTEU
- Road transport volume grew by 2.9 % y-o-y
- Revenue increase was mainly driven by a higher rail share as well as an improved import/export mix and a higher train utilisation
- EBIT includes one-off expenses of € 7.2m from an onerous lease for a hinterland terminal
- EBIT for FY15 positive affected by a one-off gain of € 4.3m from the disposal of assets

Key fi	gures
--------	-------

in € million	2016	2015	Change
Revenue	390.1	364.0	+ 7.2 %
OpEx	334.2	308.8	+ 8.2 %
OpEx adjusted*	327.0	313.1	+ 4.4 %
EBIT	55.9	55.2	+ 1.2 %
EBIT margin	14.3 %	15.2 %	- 0.9 pp
EBIT adjusted*	63.1	50.9	+ 23.9 %
EBIT adjusted margin*	16.2 %	14.0 %	+ 2.2 pp

^{*} adjusted for described one-off effects



Logistics Segment

Termination of project and contract logistics successfully completed



Key figures

in € million	2016	2015	Change
Revenue	55.0	65.1	- 15.6 %
EBIT	- 1.7	- 0.8	neg.
EBIT adjusted*	2.1	4.5	- 52.6 %
At-equity earnings	3.7	3.0	23.6 %

- Termination of project and contract logistics activities successfully completed
- Revenue decline mainly from the discontinuation of project and contract logistics and cruise activities as well as from project-related lower revenue of consulting activities
- One-off expenses of € 14.9m in 2Q16 caused by restructuring were largely offset by a one-off gain of approx. € 15 m for the termination of a lease in 3Q16
- EBIT of continued activities positive but declined compared to previous year mainly due to volatile results
 of consulting activities and weaker results of vehicle logistics
- At-equity earnings improved clearly compared to previous year

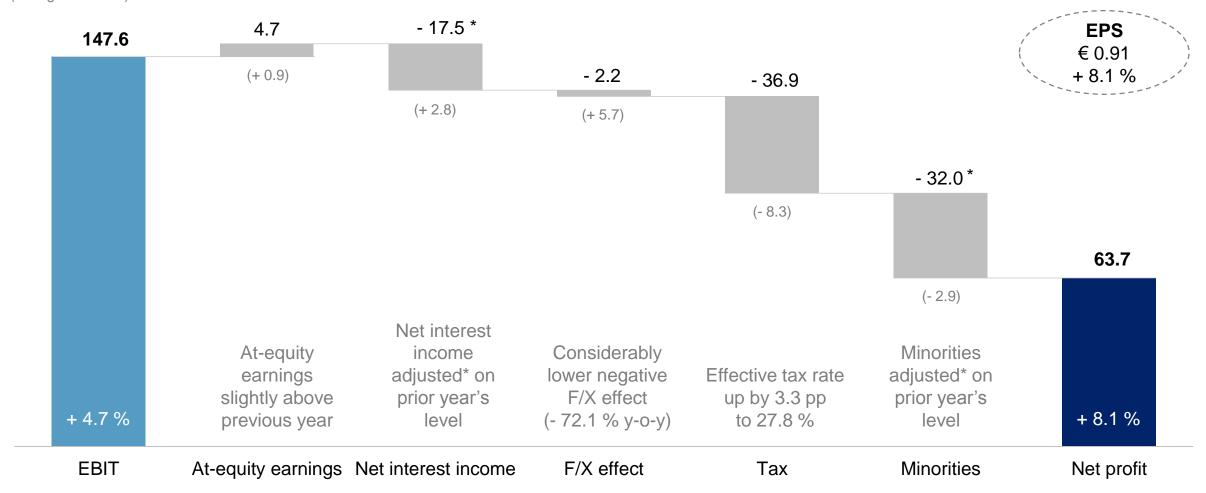
HHLA

^{*} adjusted for operating results from project and contract logistics as well as from cruise logistics activities

Earnings Bridge

Net profit increased mainly due to improved EBIT and lower negative F/X effects

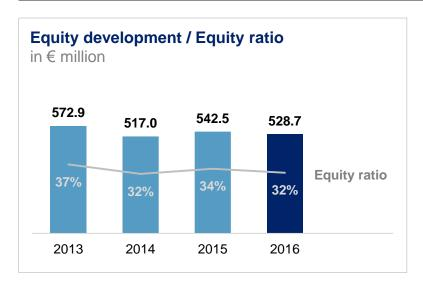
in € million, Figures of Port Logistics subgroup (change vs. FY15)

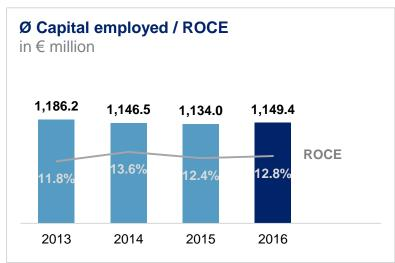


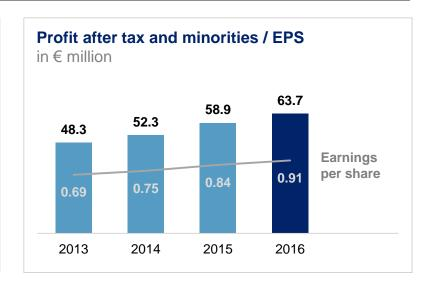


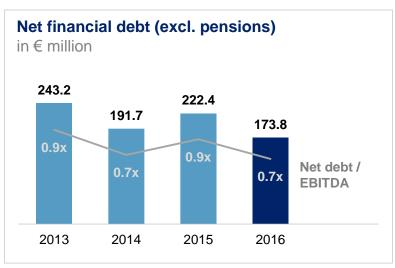
Financial Stability

Solid financial fundament

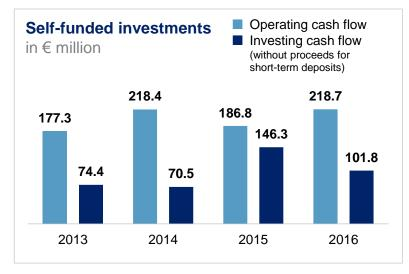


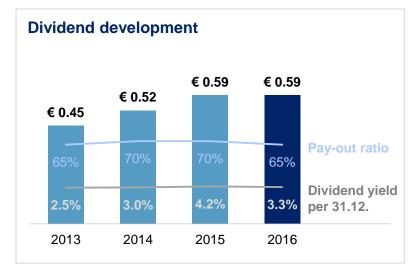






Analyst Conference Call - Hamburg, 30 March 2017





19

Agenda

Business Development 2016 Angela Titzrath Chairwoman of the Executive Board Financial Performance 2016 Dr. Roland Lappin Chief Financial Officer **Business Forecast 2017 Angela Titzrath** Chairwoman of the Executive Board **Questions & Answers** Angela Titzrath Chairwoman of the Executive Board Dr. Roland Lappin Chief Financial Officer



Outlook 2017

Port Logistics Subgroup

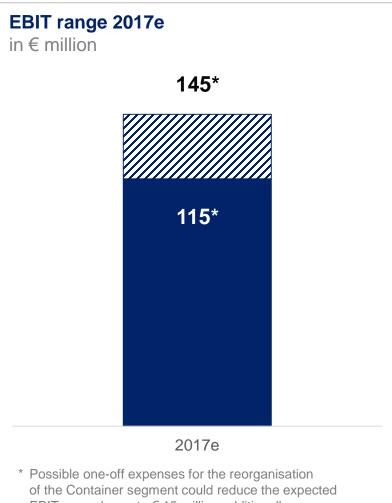
in € million	2016	2017e
Container throughput in thousand TEU	6,658	on previous year's level
Container transport in thousand TEU	1,408	moderate increase
Revenue	1,146.0	on previous year's level
EBIT	147.6	in a range between € 115 and € 145 million*
thereof Container segment	117.8	in a range between € 65 and € 95 million*
thereof Intermodal segment	55.9	strong increase
thereof Logistics segment	- 1.7	positive
Capital expenditure	136.9	Group capex of € 160 million mainly attributable to the Port Logistics subgroup incl. approx. € 25 million postponed capex from FY16



21

Outlook 2017

Range explanation



EBIT-range by up to € 15 million additionally

External uncertainties

- World economic policy risks with effects on world trade
- Continuing consolidation process of container shipping lines may lead to shifts in services between ports and container terminals

Operational challenges

- Implementation of a new Terminal Operating System
- Increased depreciation due to the implementation of handling equipment for ULCV's
- Increased maintenance costs due to life-cycle extensions
- Possible cost increases due to higher peak load conditions

Shaping the Future of HHLA

Objectives of the business development process and upcoming activities in 2017

Business development process with participation of the whole executive staff

Strengthening the capability of shaping HHLA's future development

Development and evaluation of **strategical options** by the end of 2017

Upcoming activities in 2017

- The first ship with more than 20,000 TEU carrying capacity will be handled at CTB in May
- Opening of the hub terminal in Budapest in June
- Expansion of the on-dock railway station at CTB
- Introduction of a trucking appointment system at all HHLA terminals in Hamburg
- Expansion of own traction and establishment of new connections within HHLA's rail network



Agenda

Business Development 2016	Angela Titzrath Chairwoman of the Executive Board
Financial Performance 2016	Dr. Roland Lappin Chief Financial Officer
Business Forecast 2017	Angela Titzrath Chairwoman of the Executive Board
Questions & Answers	Angela Titzrath Chairwoman of the Executive Board
	Dr. Roland Lappin Chief Financial Officer



Financial Calendar / IR Contact

Financial Calendar	
30 March 2017	Annual Report 2016 Press Conference / Analyst Conference Call
12 May 2017	Interim Statement January - March 2017 Analyst Conference Call
21 June 2017	Annual General Meeting (AGM)
14 August 2017	Half-Year Financial Report January - June 2017 Analyst Conference Call
14 November 2017	Interim Statement January - September 2017 Analyst Conference Call

IR Contact

Phone: +49 40 3088 3100

Fax: +49 40 3088 55 3100

E-mail: investor-relations@hhla.de

Web: www.hhla.de

Online Annual Report 2016



http://report.hhla.de

